# Proposition 1 Facts & Information



City of Tacoma Proposition 1

CityofTacoma.org/Prop1Facts



### **Agenda**

- Background
  - 2013-2014 Budget / PW General Fund Budget
  - Streets & Infrastructure
  - Citizen Engagement
- Sustainable Transportation Funding
  - Dedicated Revenues
  - Potential Rate Impact Clarification
- Proposed Improvements
- Transparency and Financial Accountability
- Facts and Information Sessions Calendar





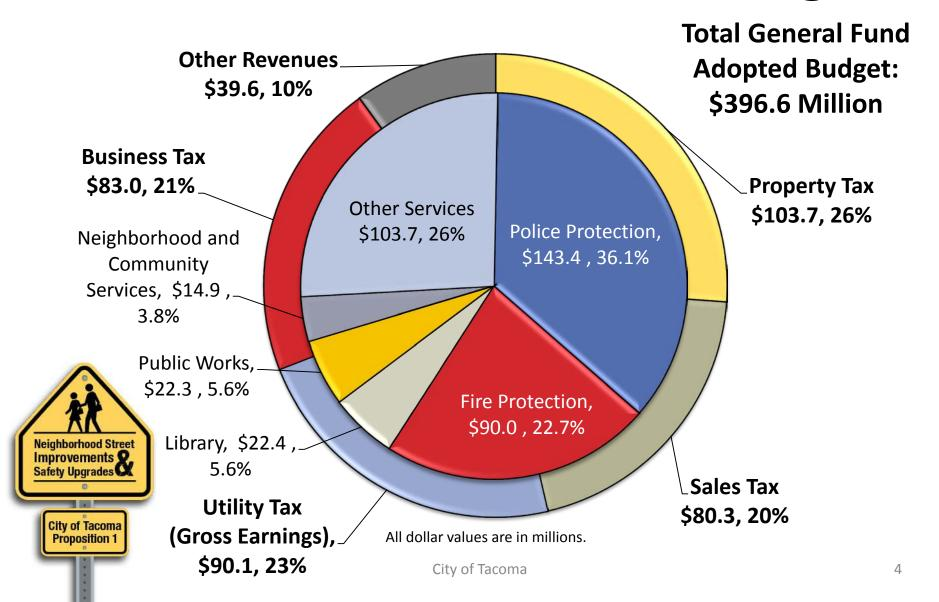
# 2013 – 2014 Budget Development City's Commitment:

"Back to Basics"

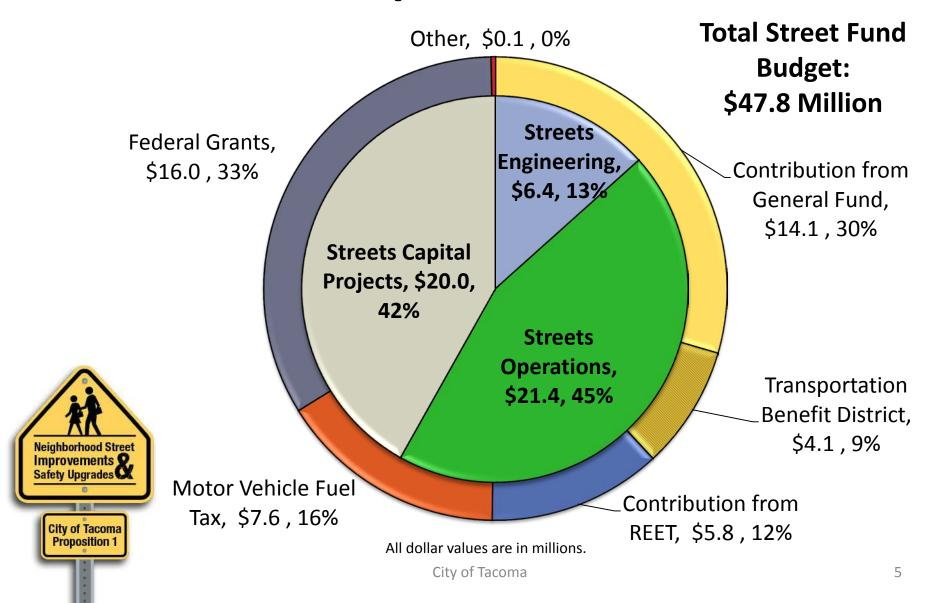
- Core Services
- Continuous Improvement
- Credibility



### 2013 – 2014 General Fund Budget



### 2013-2014 Adopted Street Fund



### **Streets & Infrastructure**

# Tacoma's Transportation Network Responsibilities

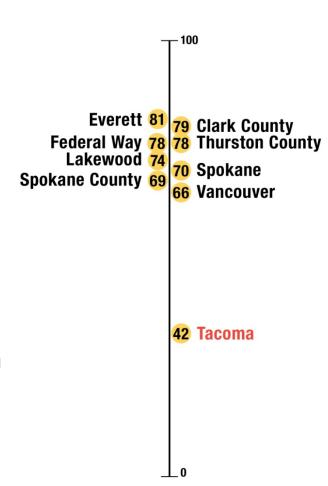
- 8,610 residential blocks
- 857 lane miles of arterial streets
- 21,000 street lights
- 335 traffic signals
- 41 miles of bicycle infrastructure
- 160 flashing pedestrian safety beacons
- 245 school crosswalks
- 75,000 street signs



### Streets & Infrastructure

#### **Street Conditions**

- Many Tacoma streets are over 100 years old
- The last time Tacoma voters approved a funding proposition for streets was 1968
- Tacoma's transportation network score of 42 ranks much lower than nearby comparable communities







City of Tacoma

#### **Citizen Recommendations**

## Mobility Stakeholder Funding Task Force Recommendations (2011)

- Maintain or increase existing programs & funding
- Submit Levy Lid Lift ballot measure to Citizens
- Issue utility revenue bonds for replacement of aging infrastructure
- Establish a Transportation Benefit District Fund

## Citizens Neighborhood Street Improvement & Safety Task Force Recommendations (2012)

- Dedicate sustainable funding to address the growing maintenance needs
  - Focus improvements on school safety, residential road maintenance and arterial maintenance



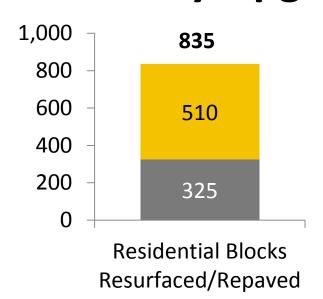
### **Sustainable Transportation Funding**

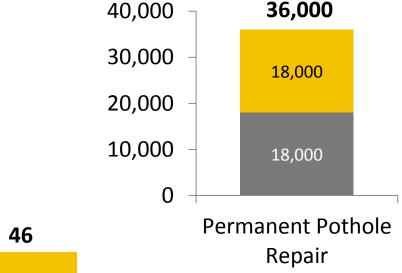
#### **Proposition 1**

- Additional 2% tax on natural gas, electric, and phone company earnings
- Sole purpose of funding basic neighborhood street improvements and safety upgrades
- Generates an additional \$10-11 Million annually
- Estimated household impact is less than \$5 per month



# Proposed City-wide Street Improvements & Safety Upgrades Over the Next 5 Years

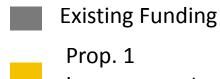








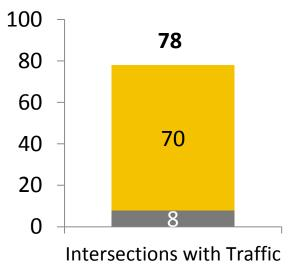
Over the next five years:



Improvements

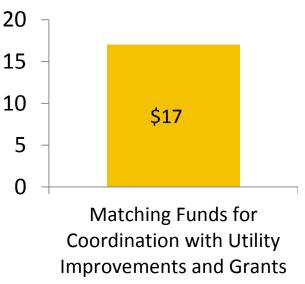
City of Tacoma

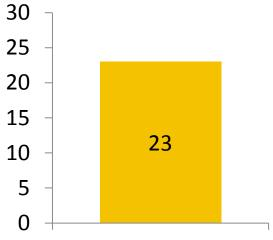
# Proposed City-wide Street Improvements & Safety Upgrades Over the Next 5 Years



Intersections with Traffice Signal Repair and Synchronization

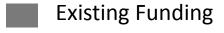


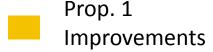




Intersections Receiving New Crosswalks with ADA Sidewalk Ramps

Over the next five years:





# Proposed City-wide Street Improvements & Safety Upgrades Over the Next 5 Years

	Existing Funding	Prop 1 Funded Improvements	Potential Total
Residential Blocks Resurfaced or Repaved	325	510	835
Permanent Pothole Repair	18,000	18,000	36,000
School Zone Safety Improvements	0	46	46
Intersections with Traffic Signal Repair & Synchronization	8	70	78
Intersections receiving new crosswalks with ADA sidewalk ramps	0	23	23
Matching Funds for Coordination with Utility Improvements and Grants	\$0 M	\$17 M	\$17 M
Maintenance/Missing Link Sidewalks	0	28 blocks	28 blocks
Annual City-Wide Lane Striping	Half the City	<b>Entire City</b>	<b>Entire City</b>
Local Improvement Districts	8	12	20
Bridge Maintenance	\$0.6 M	\$1.0 M	\$1.6 M

# Potential Impact on Tacoma Electric Rates

- If Proposition 1 is approved by voters, additional expense to the utility will, as with all utility expenses, be considered in developing future utility rates
- Under City Charter, rate changes are initiated by Utility Board, and must be presented to the City Council for approval



 Both Utility Board and City Council are committed to exploring options to mitigate impacts to ratepayers

# Potential Impact on Average Tacoma Household (Based on Usage)

Utility	Average Monthly Utility Charges	Additional 2% Utility Tax	Potential New Total Monthly Bill
Electricity	\$71.00	\$1.42	\$72.42
Natural Gas	\$79.56	\$1.59	\$81.15
Telephone	\$37.50	\$0.75	\$38.25
Wireless Phone	\$47.16	\$0.94	\$48.10
Total	\$235.22	\$4.70	\$239.92



Proposition 1

Less than \$5 per month

City of Tacoma 14

#### **Assistance for Low Income Residents**

#### **Programs available to TPU Power customers:**

- Residential Rate Discount (30% ongoing discount for elderly or disabled)
- Family Need and Power Aid Grant Programs
- Conservation Programs
- Budget Billing
- Federal Low Income Home Energy Assistance Program



Proposition 1

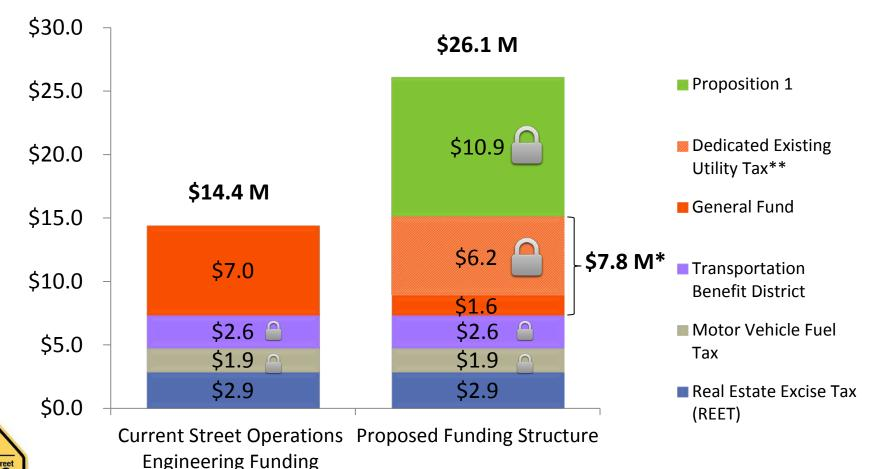
Puget Sound Energy also offers low income assistance programs.

# Transparency and Financial Accountability

- Created <u>new</u> fund dedicated for management of Proposition 1 revenues
- Established systems to separate funds upon receipt
  - 6% to General Fund
  - 2% to Proposition 1 Fund
- Develop Six Year Infrastructure Management Plan (IMP)
- Provide quarterly updates on project progress
- For utilities currently at the 8% Utility Earnings Tax rate, 2% Utilities Earnings Tax rate is dedicated to street maintenance and safety upgrades (\$6.2M in 2014)



### Funding Structure (2014 Estimate – in Millions)





<sup>\*\*2%</sup> of Existing Gross Earnings Tax Revenues

Improvements Safety Upgrades

> City of Tacoma Proposition 1

> > City of Tacoma 17

Dedicated funding for streets

### Summary

#### **Current Funding and Service**

 Funding insufficient to cover maintenance and safety needs

#### **Proposition 1**

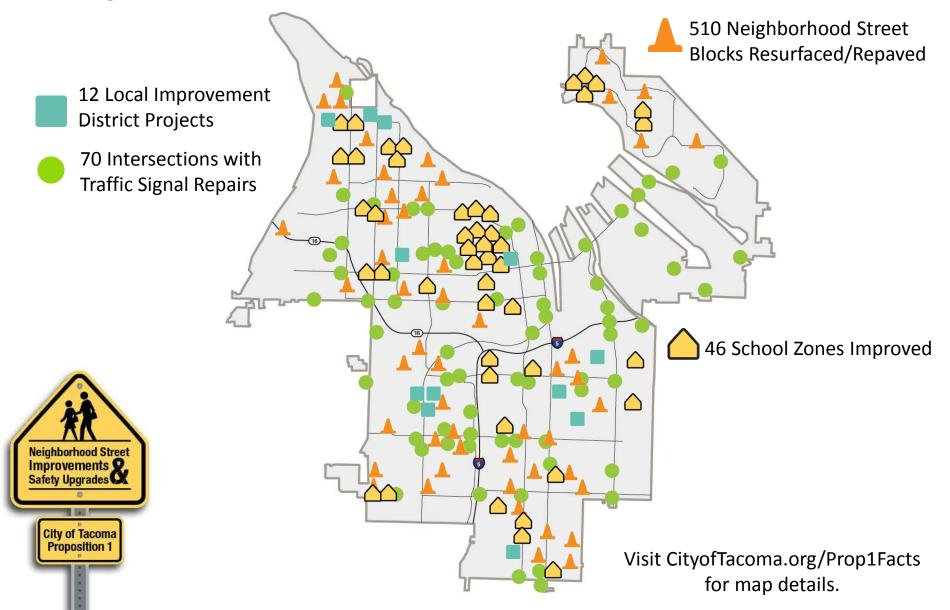
 Dedicated and sustainable funding to address backlog of needs, approximately \$10-11 M per year

#### Credibility

Transparency and financial accountability



# Proposition 1 Funded Street & Safety Improvements Over the Next 5 Years



### **Facts and Information Sessions**

#### All sessions will begin at 6 PM

August 26, 2013 October 2, 2013

Lincoln High School Tacoma Main Library

District 4 District 3

September 4, 2013 October 9, 2013

Wheelock Library Moore Library

District 1 District 4

<u>September 11, 2013</u> <u>October 10, 2013</u>

Fern Hill Library Jason Lee Middle School

District 5 District 2

<u>September 16, 2013</u> <u>October 14, 2013</u>

Meeker Middle School Gray Middle School

District 2 District 5

September 23, 2013 October 30, 2013

Truman Middle School Tacoma Nature Center

District 1 District 3



# Proposition 1 Facts & Information



City of Tacoma Proposition 1

CityofTacoma.org/Prop1Facts



### **Proposition 1 Overview**

# CITY OF TACOMA SPECIAL ELECTION - PROPOSITION NO. 1 2% UTILITY COMPANY EARNINGS TAX FOR TACOMA STREET IMPROVEMENTS

The City Council of the City of Tacoma adopted Substitute Resolution No. 38700 concerning an additional 2% earnings tax on utility companies for streets. If passed, Proposition No. 1 would authorize the City to levy an additional 2% earnings tax on natural gas, electric, and phone companies for the sole purpose of funding basic maintenance and safety upgrades City-wide, for roads, arterials, and bridges; permanent pothole repairs; pedestrian safety improvement to crosswalks near schools, sidewalks, and intersections; repaving neighborhood streets; and improved signal timing; all as provided in Substitute Resolution No. 38700. Should Proposition No. 1 be enacted into law?

