# **2024 Affordable Housing Action Strategy Highlights**







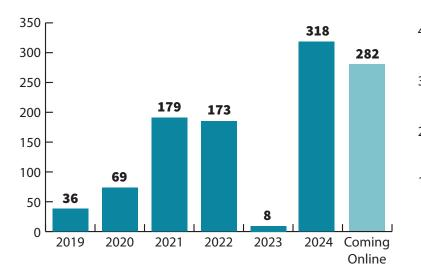
**15,884** Low-income Tacoma households served with





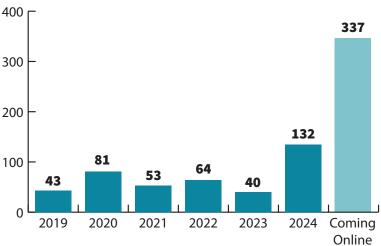
811 Tacoma shelter residents exited to housing

# **Objective 1: Create More Homes for More People**

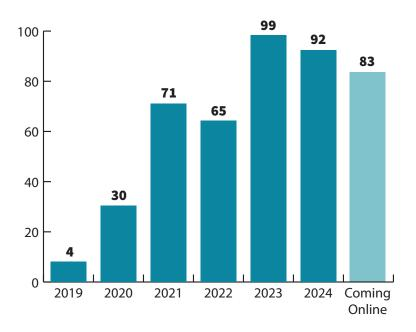


**City Funded Affordable Housing Units** 

**Multifamily Tax Exemption** 

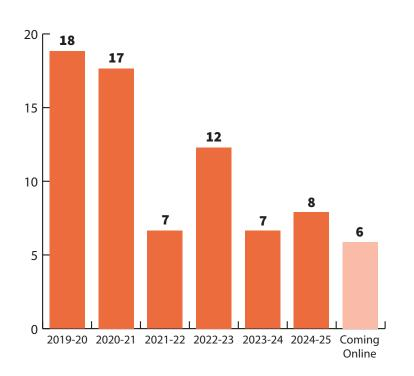


**Accessory Dwelling Units** 



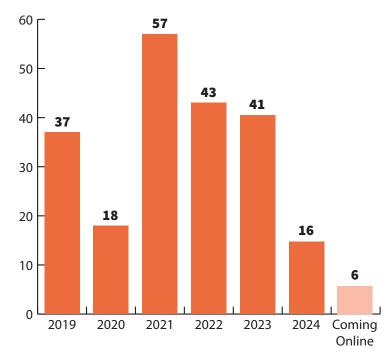
## Inclusionary Zoning Units completed: 7 Units Coming Online: 152

# **Objective 2: Keep Housing Affordable and in Good Repair**



Single Family Rehab Projects

Rebuilding Together South Sound Home Repair Projects Funded



#### **Housing Assistance Services**

Year	Households	Total amount
2019	1,518	\$493,277
2020	653	\$344,079
2021	1,308	\$683,167
2022	1,338	\$683,167
2023	1,300	\$1,059,398
2024	916	\$1,644,489.51

#### **Rental Assistance Program**

Year	Households	Total amount
2020	638	\$902,000
2021	761	\$5,027,146
2022	488	\$3,143,837
2023	72	\$569,706
2024		ended in 2023

Objective 3: Help People Stay in Their Homes and Communities

NUMBER OF PEOPLE SERVED AND TOTAL DOLLARS BY PROGRAM 2019 - 2024

### **TPU Bill Credit Assistance Plan**

Year	Households	Total amount
2019	1,263	\$216,737
2020	1,084	\$227,525
2021	1,021	\$230,469
2022	1,341	\$286,246
2023	5,230	\$1,375,254
2024	8,200	\$3,498,443

# Landlord-Tenant Program

Year	Households
2019	1,346
2020	1,353
2021	983
2022	909
2023	1,003
2024	887

## **TPU Discount Rate Program**

Year	Households	Total amount
2019	6,159	\$3,060,764
2020	5,504	\$2,862,946
2021	5,406	\$3,301,291
2022	5,624	\$3,636,082
2023	5,805	\$3,783,378
2024	5,880	\$4,153,473.46

## **Tenant Relocation Fund**

Year	Households
2019	0
2020	6
2021	0
2022	25
2023	0
2024	1

## Mortgage and Foreclosure Assistance

Year	Households	Dollars Allocated
2021	70	\$334,026
2022	30	\$203,186
2023	29	\$247,189

# **Objective 4: Reduce Barriers for People Who Often Encounter Them**

## **Homeless Emergency Sheltering System**

Year	Clients served	Exits to permanent housing
2020	4,805	694
2021	3,152	568
2022	3,106	549
2023	2,759	696
2024	3,911	811
TOTAL	17,733	3,318